Compliance Document for New Zealand Building Code Clause B2 Durability

Prepared by the Department of Building and Housing

This Compliance Document is prepared by the Department of Building and Housing. The Department of Building and Housing is a Government Department established under the State Sector Act 1988.

Enquiries about the content of this document should be directed to:



Department of Building and Housing Te Tari Kaupapa Whare

Department of Building and Housing PO Box 10-729, Wellington. Telephone 0800 242 243 Fax 04 494 0290 Email: info@dbh.govt.nz

Compliance Documents are available from www.dbh.govt.nz

New Zealand Government

© Department of Building and Housing 2011

This Compliance Document is protected by Crown copyright, unless indicated otherwise. The Department of Building and Housing administers the copyright in this document. You may use and reproduce this document for your personal use or for the purposes of your business provided you reproduce the document accurately and not in an inappropriate or misleading context. You may not distribute this document to others or reproduce it for sale or profit.

The Department of Building and Housing owns or has licences to use all images and trademarks in this document. You must not use or reproduce images and trademarks featured in this document for any purpose (except as part of an accurate reproduction of this document) unless you first obtain the written permission of the Department of Building and Housing.

Status of Compliance Documents

Compliance Documents are prepared by the Department of Building and Housing in accordance with section 22 of the Building Act 2004. A Compliance Document is for use in establishing compliance with the New Zealand Building Code.

A person who complies with a Compliance Document will be treated as having complied with the provisions of the Building Code to which the Compliance Document relates. However, a Compliance Document is only one method of complying with the Building Code. There may be alternative ways to comply.

Users should make themselves familiar with the preface to the New Zealand Building Code Handbook, which describes the status of Compliance Documents and explains alternative methods of achieving compliance.

Defined words (italicised in the text) and classified uses are explained in Clauses A1 and A2 of the Building Code and in the Definitions at the start of this Compliance Document.

	Date	Alterations	
First published	July 1992		
Amendment 1	September 1993	p. 3, Table 1	
Second Edition	28 February 1998	Document revised – second editio	on issued
Amendment 2	1 December 2000	p. ii, Document History p. v, Contents p. vi, References	p. 5, 3.2.2, 3.3, 3.4 p. 9, Index
Amendment 3	1 July 2001	p. 2, Document History, Status p. 7, References	p. 8, 5.0.1
Amendment 4	1 April 2004	p. 2, Document History p. 7, References pp. 9–10, Definitions	p. 15, 3.2.1 Comment pp. 17–22 Table 1 p. 23 Index
Amendment 5	1 April 2004	p. 7, References p. 9, Definitions	p. 15, 3.2.1, 3.2.2, 3.2.3
Amendment 5 regarding ti	mber treatment is subject to a transitior	nal provision.	
Reprinted incorporating Amendments 3, 4 and 5	April 2004		
Amendment 6	Published 30 June 2010 Effective from 30 September 2010	p. 2, Document History, Status p. 5, Contents p. 7, References	pp. 9–10, Definitions pp. 13–15, B2/AS1 1.1, 3.1.1, 3.2.1, 3.2.2
Reprinted incorporating Amendment 6	Published 30 June 2010 Effective 30 September 2010		
Amendment 7	Effective 4 April 2011 Supercedes Amendment 6 version 30 July 2011	p. 2, Document History, Status p. 5, Contents	p. 7, References pp. 15–15F, 3.2.1, 3.2.2, 3.2.3

From 1 July 2011, only B2/AS1 Amendment 7 version applies, and supersedes all previous versions of the document.

Note: Page numbers relate to the document at the time of Amendment and may not match page numbers in current document.

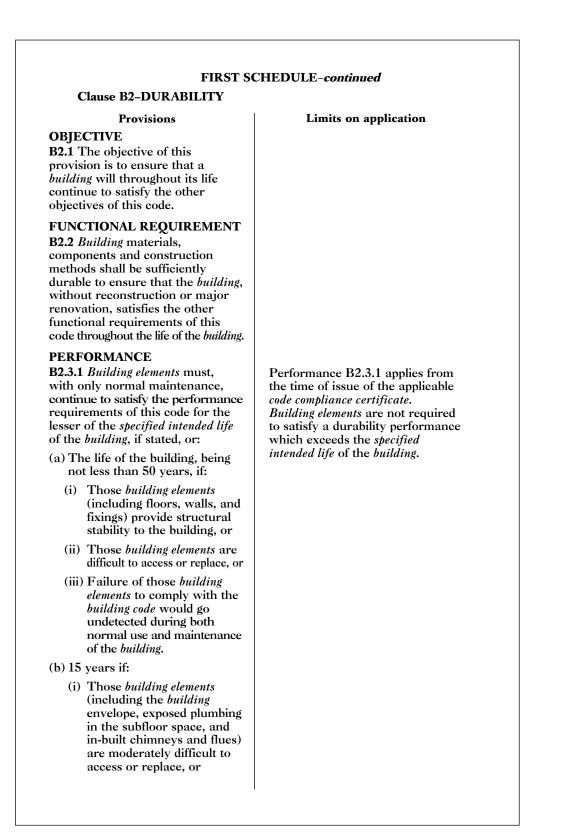
Document Status

The most recent version of this document, as detailed in the Document History, is approved by the Chief Executive of the Department of Building and Housing.

People using this Compliance Document should check for amendments on a regular basis. The Department of Building and Housing may amend any part of any Compliance Document at any time. Up-to-date versions of Compliance Documents are available from www.dbh.govt.nz

New Zealand Building Code Clause B2 Durability

This Clause is extracted from the New Zealand Building Code contained in the First Schedule of the Building Regulations 1992 and amended by the Building Regulations 1997.



Provisions	Limits on application
 Provisions (ii) Failure of those building elements to comply with the building code would go undetected during normal use of the building, but would be easily detected during normal maintenance. (c) 5 years if: (a) The building elements (including services, linings, renewable protective coatings, and fixtures) are easy to access and replace, and (b) Failure of those building elements to comply with the building code would be easily detected during normal use of the building. B2.3.2 Individual building elements which are components of a building system and are difficult to access or replace must either: (a) All have the same durability, or (b) Be installed in a manner that permits the replacement of building elements of lesser durability without removing building elements that have greater durability and are not specifically designed for removal and replacement. 	

4

Contents

Page

	References		7
	Definitions		9
	Verific	cation Method B2/VM1	11
	1.0	Durability Evaluation	11
	1.1	In-service history	11
	1.2	Laboratory testing	11
	1.3	Similar materials	11
	Accep	table Solution B2/AS1	13
	1.0	Durability Applications	13
Amend 6 Sep 2010	1.1	Compliance Documents	13
	1.2	Assessing required durability	13
	1.3	Examples of durability requirements	14
	2.0	Maintenance	14
	2.1	Normal maintenance	14
	2.2	Scheduled maintenance	14
	3.0	Generic Materials	14
	3.1	Concrete	14
	3.2	Timber	15
Amend 7 Apr 2011	3.3	Solid plastering	15F
Amend 2 Dec 2000	3.4	Earth buildings	15F
	Index		23



Where Quoted

1

References

For the purposes of New Zealand Building Code (NZBC) compliance, the Standards and documents referenced in this Verification Method and Acceptable Solution (primary reference documents) must be the editions, along with their specific amendments, listed below. Where these primary reference documents refer to other Standards or documents (secondary reference documents), which in turn may also refer to other Standards or documents, and so on (lower-order reference documents), then the version in effect at the date of publication of this Verification Method and Acceptable Solution must be used.

Amend 7 Apr 2011 Amend 6 Sep 2010

Standards New Z	Zealand		
NZS 3101:- Part 1: 2006	Concrete structures standard The design of concrete structures <i>Amend: 1, 2</i>	AS1 3.1.1	
NZS 3602:-			
Part 1: 2003	Timber and wood-based products for use in building	AS1 3.2.1, 3.2.2	Amend 5 Apr 2004
NZS 3604: 1999	Timber framed buildings <i>Amend: 1</i>	AS1 3.2.3	Amend 5 Apr 2004
NZS 3640: 2003	Chemical Preservation of round and sawn timber <i>Amend: 1, 2, 3 and 4</i>	AS1 3.2.1, 3.2.3	
NZS 4251:- Part 1: 2007	Solid plastering Cement plaster for walls, ceilings and soffits	AS1 3.3.1	
NZS 4297: 1998	Engineering design for earth buildings	AS1 3.4.1	
NZS 4299: 1998	Earth buildings not requiring specific design Amend: 1	AS1 3.4.1	
	NZS 3101:- Part 1: 2006 NZS 3602:- Part 1: 2003 NZS 3604: 1999 NZS 3640: 2003 NZS 4251:- Part 1: 2007 NZS 4297: 1998	Part 1: 2006The design of concrete structures Amend: 1, 2NZS 3602:-NZS 3602:-Part 1: 2003Timber and wood-based products for use in building Timber framed buildings Amend: 1NZS 3604: 1999Timber framed buildings Amend: 1NZS 3640: 2003Chemical Preservation of round and sawn timber Amend: 1, 2, 3 and 4NZS 4251:-Solid plastering Part 1: 2007Part 1: 2007Cement plaster for walls, ceilings and soffitsNZS 4297: 1998Engineering design for earth buildingsNZS 4299: 1998Earth buildings not requiring specific design	NZS 3101:- Part 1: 2006Concrete structures standard The design of concrete structures Amend: 1, 2AS1 3.1.1NZS 3602:-NZS 3602:-AS1 3.2.1, 3.2.2Part 1: 2003Timber and wood-based products for use in building AS1 3.2.1, 3.2.2AS1 3.2.1, 3.2.2NZS 3604: 1999Timber framed buildings Amend: 1AS1 3.2.1, 3.2.2NZS 3640: 2003Chemical Preservation of round and sawn timber Amend: 1, 2, 3 and 4AS1 3.2.1, 3.2.3NZS 4251:- Part 1: 2007Solid plastering Cement plaster for walls, ceilings and soffitsAS1 3.3.1NZS 4297: 1998Engineering design for earth buildings AS1 3.4.1AS1 3.4.1

Definitions B2/VM1 & AS1

Definitions

Amend 6 Sep 2010 | This is an abbreviated list of definitions for words or terms particularly relevant to this Compliance Document. The definitions for any other italicised words may be found in the New Zealand Building Code Handbook.

Amend 4 Apr 2004	 Adequate Adequate to achieve the objectives of the <i>building code</i>. Baluster A post providing the support for the top and bottom rails of a barrier. Balustrade The infill parts of a barrier (typically between floor and top rail). 	 External wall Any exterior face of a <i>building</i> within 30° of vertical, consisting of <i>primary</i> and/or <i>secondary elements</i> intended to provide protection against the outdoor environment, but which may also contain <i>unprotected areas</i>. Fixture An article intended to remain permanently 	Amend 4 Apr 2004
Amend 6 Sep 2010	Building has the meaning given to it by sections 8 and 9 of the <i>Building Act 2004</i> .	Fiture An ancientie interfoed to remain permanently attached to and form part of a <i>building</i>.Flue The passage through which the products of combustion are conveyed to the outside.	
Amend 4 Apr 2004	Building Code means the regulations made under section 400 of the <i>Building Act 2004</i> . Building element Any structural and	Handrail A rail to provide support to, or assist with the movement of a <i>person</i>.Hazardous Creating an unreasonable risk to	Amend 4 Apr 2004
	non-structural component or assembly incorporated into or associated with a	people of bodily injury or deterioration of health.	
	<i>building</i> . Included are <i>fixtures</i> , services,	Intended use in relation to a <i>building</i> ,	
	drains, permanent mechanical installations	(a) includes any or all of the following:	
1	for access, glazing, partitions, ceilings and temporary supports.	(i) any reasonably foreseeable occasional use that is not incompatible with the	
Amend 4 Apr 2004	Cladding The exterior weather-resistant surface of a <i>building</i> .	<i>intended use</i> : (ii) normal maintenance:	
Amend 5 Apr 2004	Code compliance certificate means a certificate issued by a <i>building consent authority</i> under section 95 of the <i>Building Act 2004</i> .	(ii) activities undertaken in response to <i>fire</i> or any other reasonably foreseeable emergency; but	
Amend 6 Sep 2010		(b)does not include any other maintenance and repairs or rebuilding.	Amend 6 Sep 2010
	Damp-proof course (DPC) A narrow strip (generally up to 300 mm wide) of <i>durable</i> <i>vapour barrier</i> placed between <i>building</i> <i>elements</i> to prevent the passage of	Person includes the Crown, a corporation sole, and also a body of <i>persons</i> , whether corporate or unincorporated.	
	moisture from one element to another.	Primary element A building element providing	
	Damp-proof membrane (DPM) A sheet material, coating or vapour barrier, having a low water vapour transmission, and used to prevent water and water vapour	the basic load bearing capacity to the structure, and which if affected by <i>fire</i> may initiate instability or premature structural collapse.	
	movement through concrete in contact with the ground. (Also known as a concrete underlay.)	Secondary element A <i>building element</i> not providing load bearing capacity to the structure and if affected by <i>fire</i> , instability or	
Amend 4 Apr 2004	Durable Resistant to wear and decay.	collapse of the <i>building</i> structure will not occur.	Amend 4 Apr 2004

DEPARTMENT OF BUILDING AND HOUSING

Amend 6 Sep 2010	Specified intended life has the meaning given to it by section 113(3) of the Building Act 2004.	
	Section 113(3) states:	
	"(3) In subsection (2), specified intended life , in relation to a building, means the period of time, as stated in an application for a building consent or in the consent itself, for which the building is proposed to be used for its intended use."	
	Unprotected area in relation to an <i>external wall</i> of a <i>building</i> , means any part of the <i>external wall</i> which is not <i>fire</i> rated or has less than the required <i>FRR</i> .	
	COMMENT: Unprotected area includes non-fire rated windows, doors, or other openings, and non-fire rated external wall construction.	
	Vapour barrier Sheet material or coating having a low water-vapour transmission, and used to minimise water-vapour penetration in <i>buildings</i> . (<i>Vapour barriers</i> are sometimes referred to as <i>damp-proof</i> <i>membranes.</i>)	
Amend 4 Apr 2004	Water heater A device for heating water.	

Verification Method B2/VM1

1.0 Durability Evaluation

1.0.1 Verification that the durability of a *building element* complies with the NZBC B2.3.1 and B2.3.2 will be by proof of performance and shall take into account the expected in-service exposure conditions by one or more of the following:

- a) In-service history,
- b) Laboratory testing,
- c) Comparable performance of similar *building elements.*

1.1 In-service history

1.1.1 Verification of durability based on inservice history of a *building element*, including materials, components and systems shall take into account but not be limited to:

- a) Length of service,
- b) Environment of use,
- c) Intensity of use,
- d) Any reaction with adjacent materials,
- e) Limitations in performance,
- f) Degree of degradation, and
- g) Changes in formulation.

1.2 Laboratory testing

1.2.1 Verification of durability based on successful performance in a laboratory test shall be accompanied by an assessment of the tests performed, their relevance to field and service conditions, and in particular:

- a) Types of degradation mechanisms likely to be induced by testing,
- b) The degradation mechanisms likely in service,
- c) Details of methods of assessment,
- d) Variability of results, and
- e) The relevance of the test to the *building element* under study.

1.3 Similar materials

1.3.1 For the purposes of evaluation, a *building element* may be considered as similar to another *building element* with proven performance, if both are subject to the same controls for composition and overall performance. Examples of such controls are Approved Documents or Standards. Where such a direct comparison is not possible, the *building element* shall be independently assessed to determine the degree of similarity.

1.3.2 Assessment shall take into account but not be limited to:

- a) Product composition,
- b) Method and quality assurance of manufacture,
- c) Degradation mechanisms,
- d) Local environment,
- e) Conditions of use,
- f) Required maintenance, and
- g) Performance in use.

COMMENT:

Environment

- To be acceptable, any opinion in support of the assessed durability for a *building element* shall clearly identify the conditions of use and the environment under which that durability will be achieved. If the *building element* can be reasonably expected to be used in circumstances which will reduce the durability, any limitations in use shall be clearly identified and evaluated.
- 2. Circumstances which need to be considered include, but are not limited to:
 - Maintenance required to achieve the required durability (e.g. painting, cleaning, replacing high wear items such as washers),
 - b) Installation details of the total system (e.g. fixings, flashings, jointing materials),
 - c) Compatibility with other materials (e.g. galvanic corrosion, plasticiser migration),

- d) Locality or macroclimatic effects (e.g. coastal or thermal areas, wet or damp ground conditions),
- e) Microclimatic effects (e.g. sheltered areas on *buildings* such as eaves),
- f) External environment influences (e.g. local industrial operations such as fertiliser works), and
- g) Internal environment (e.g. swimming pools, chemical processing areas, sauna rooms).

Acceptable Solution B2/AS1

1.0 Durability Applications

1.0.1 This acceptable solution applies to materials and components required to satisfy the performances specified in other NZBC clauses.

COMMENT:

All *building* work shall comply with the NZBC. This means that *building elements*, both individually and as part of a system, shall meet all the performances required by the applicable NZBC clauses and shall continue to do so for the required durability period. In some cases, *building elements* (e.g. decorative coatings and trim) are not required to satisfy an NZBC performance criterion. Such *building elements* will then have no B2 durability requirement. However, where a *building element* serves two purposes, only one of which must satisfy the NZBC, it shall have the durability appropriate to its location and use. For example, a decorative finish applied to a *building element* required by the NZBC to have an impervious easily cleaned surface will need to satisfy the 5 year durability performance.

1.1 Compliance documents

1.1.1 *Building elements*, including materials, components and systems, complying with a publication referenced in the Compliance Documents, satisfy B2 requirements only when the conditions of use stated in the publication and Compliance Documents prevail.

COMMENT:

It is not practicable within the Compliance Documents to cover all possible combinations, uses and conditions which may be applied to a *building element*. In special circumstances and where elements are called up but are used outside the scope of the Compliance Document application, durability shall be verified by B2/VM1.

Amend 6 Sep 2010

1.2 Assessing required durability

1.2.1 Evaluation of *building elements* shall be based on the following concepts:

 a) Difficult to access or replace – applies to building elements where access or replacement involves significant removal or alteration of other building elements. Examples are works involving the removal of masonry or concrete construction, or structural elements or repair of buried tanking membranes. A 50 year durability is required.

- b) Moderately difficult to access or replace – applies to building elements where access or replacement involves the removal or alteration of other building elements. Examples are the replacement of services reticulation in wall cavities and skillion roofs, or of plant and hotwater cylinders built into roof spaces without adequately sized access openings. A 15 year durability is required.
- c) Easy to access and replace applies to building elements where access or replacement involves little alteration or removal of other building elements. Examples are linings, trim, light fittings, hotwater cylinder elements and door hardware, or where specific provision for removal has been made. A 5 year durability is required.
- d) Failure to comply with the NZBC would go undetected during both normal use and maintenance of the building applies where the *building elements* are hidden from view with no provision for inspection access, and failure would not be apparent until significant damage had occurred to other *building elements*. Examples are building paper behind a masonry veneer cladding, and insulation in a skillion roof. A 50 year durability is required.
- e) Failure to comply with the NZBC would go undetected during normal use of the building but would be easily detected during normal maintenance – applies where normal maintenance will identify faults unlikely to be observed by *building* occupants until significant damage has occurred. Examples are degradation of exterior claddings on roofs and walls, sealant filled joints, flashings, services with specific provision for inspection access, chimneys and flues. A 15 year durability is required.

f) Failure to comply with the NZBC would be easily detected during normal use of the building – applies where the failure is obvious to the *building* occupants. Examples are exposed *building elements* which are damaged or inoperative such as protective finishes, essential signs, sticking doors, slip resistant surfaces, stair treads and surface-run *building* services equipment. A 5 year durability is required.

1.2.2 Figure 1 provides a means of assessing the durability requirements for *building elements*.

1.3 Examples of durability requirements

1.3.1 Table 1 is an acceptable solution establishing durability requirements of nominated *building elements*.

2.0 Maintenance

2.1 Normal maintenance

2.1.1 Normal maintenance is that work generally recognised as necessary to achieve the expected durability for a given *building element*. The extent and nature of that maintenance will depend on the material, or system, its geographical location and position within the *building*, and can involve the replacement of components subject to accelerated wear.

2.1.2 It is the responsibility of the person specifying the *building element* to determine normal maintenance requirements. These may be based on the manufacturer's recommendations and may also include periodic inspections of elements not readily observable without a specific effort (e.g. access to roof or subfloor spaces).

2.1.3 Basic normal maintenance tasks shall include but not be limited to:

- a) Where applicable, following manufacturers' maintenance recommendations,
- b) Washing down surfaces, particularly exterior *building elements* subject to wind driven salt spray,

- c) Re-coating interior and exterior protective finishes,
- d) Replacing sealant, seals and gaskets in joints,
- e) Replacing valves, washers and similar high wear components in easily accessed service equipment and other *building elements*,
- f) Cleaning and replacing filters in *building* services systems,
- g) The regular servicing of boilers, cooling towers, lifts, escalators, emergency lighting and *fire* protection equipment, and
- h) The maintenance of signs for access, escape routes, emergency equipment and hazardous areas.

COMMENT:

Maintenance does not include such things as upgrading *building elements* to meet the demands of new technology or the increased environmental expectations of users.

2.2 Scheduled maintenance

2.2.1 Scheduled maintenance comprises the inspection, maintenance and reporting procedures for *building elements* required to have a *compliance schedule* in terms of section 44 of the Building Act. By those procedures the *building elements* concerned are effectively deemed to have a durability of the life of the *building* because they are required to perform as designed at all times. The relevant maintenance procedures may include total replacement.

3.0 Generic Materials

3.1 Concrete

3.1.1 NZS 3101: Part 1 Section 3 is an acceptable solution for meeting the durability requirements of concrete building elements subject to the following modification:

Provisions in this Standard that are in nonspecific or unquantified terms do not form part of the Acceptable Solution. Non-specific

Amend 6 Sep 2010 or unquantified terms include, but are not limited to, special studies, manufacturer's advice and references to methods that are appropriate, adequate, suitable, relevant, satisfactory, acceptable, applicable, or the like. Such provisions must be treated as the basis of an alternative solution proposal.

Amend 6 Sep 2010

3.2 Timber

3.2.1 The following Standards form an *Acceptable Solution* for B2/AS1 meeting the durability requirements of timber *building elements*,

- a) Part 1 of NZS 3602 for listed species, excluding radiata pine and Douglas fir solid timber
- b) NZS 3640 and Part 1 of NZS 3602 for radiata pine and Douglas fir solid timber, with the amendments set out in Paragraphs 3.2.2 and 3.2.3
- c) NZS 3604, with reference to NZS 3602 (and NZS 3640) as amended in Paragraph 3.2.1 b).

COMMENT:

The use of different timbers or timber treatments to those referred to in NZS 3602 are outside the scope of this *Acceptable Solution*. Where the use of a different timber or timber treatment is proposed, it shall be separately assessed for compliance with the *Building Code*. For example, if imported hard-wood is to be used to surface a deck, evidence that the timber was *durable* for a minimum of 15 years in the expected exposure conditions is required.

3.2.2 Amendments to NZS 3602 for Paragraph 3.2.1 b) above.

3.2.2.1 Level of treatment references to radiata pine and Douglas fir solid timber in Table 1 categories 'C', 'D' and 'E' and Table 2 category 'B' shall be replaced by Tables 1A and 2A below. Table 1A and Table 2A are to be read with NZS 3602 sections 108 to 111 inclusive, with the amendments in Paragraph 3.2.2.3 below.

Other references to radiata pine and Douglas fir solid timber in NZS 3602, including Table 1 categories 'A', & 'B'; Table 2 category 'A'; and Table 3 are unaltered.

Amend 7 Apr 2011

Ref No.	Wood-based building components	Species or type	Level of treatment ⁽²⁾ to NZS 3640
	s protected from the weather but exposed to ground atmos ion 108 of NZS 3602)	sphere	
1C.1	Jackstuds, subfloor braces, bearers, wall plates, floor joists to the subfloor, blocking, subfloor wall studs, wailings and battens, wall studs and nogs, diagonal boards	Radiata pine Douglas fir	H1.2
1C.3	Interior flooring, suspended ground floors	Radiata pine Douglas fir	H1.2
NOTE	t Table 1A, timber treated to a higher level than the minimum satis	fies the minimum r	auiraments
D – Members	s protected from the weather but with a risk of moisture pe		
	ion 109 of NZS 3602) rs (in or associated with)		
1D.1	Sarking and framing not protected from solar driven moisture through absorbent cladding materials ⁽⁸⁾	Radiata pine Douglas fir	H1.2
1D.2	Enclosed flat roof framing and associated roof members	Radiata pine Douglas fir	H1.2
1D.3	Enclosed skillion roof framing and associated roof members	Radiata pine Douglas fir	H1.2
1D.4	Valley boards and boards supporting flashings or box gutters and flashings to roof penetrations and upstands to roof decks ⁽¹⁰⁾	Radiata pine Douglas fir	H1.2
Wall member	rs (in or associated with)		
1D.5	Framing and other members within or beneath a parapet	Radiata pine Douglas fir	H1.2
1D.6	Framing, and other members within enclosed decks or balconies	Radiata pine Douglas fir	H1.2
1D.7	Cantilevered enclosed deck joists and associated framing including joist trimmers, nogs, and blocking ⁽⁵⁾	Radiata pine Douglas fir	H3.2
1D.8	Framing and other members supporting enclosed decks (including enclosed cantilevered decks) or balconies	Radiata pine Douglas fir	H1.2
1D.10	Battens used behind cladding to form a cavity	Radiata pine Douglas fir	H3.1
1D.14	All other exterior wall framing and other members including exterior and boundary joist ^{(9) (11)}	Radiata pine Douglas fir ⁽¹⁴⁾	H1.2
NOTE			
(8) Timber shal by evapora	to preservative treatments outlined in NZS 3640. kes and shingles, and similar absorbent claddings, absorb moisture tion. Unless the cavities are adequately drained and ventilate, cont sfer increases the moisture content in the cavities and timber fram	inuing condensation	n caused by solar

(10) Any metal flashing shall be separated from the treated timber with building paper.

(11) Exposed ends of joists shall be protected by a boundary joist.

Amend 7 Apr 2011

15A

Table 1A	I
(continued)	I

Requirements for radiata pine and Douglas fir solid timber to achieve a (minimum) 50 year durability performance

Ref No.	Wood-based building components	Species or type	Level of treatment ⁽²⁾ to NZS 3640
	rs not exposed to weather or ground atmosphere and in stion 110 of NZS 3602)	dry conditions	
1E.1	All roof trusses, including gable end trusses, roof framing, ceiling and eaves framing, purlins and battens	Radiata pine Douglas fir ⁽¹⁴)	H1.2
1E.2	All midfloor framing including boundary joists, ceiling framing, ceiling battens, and double top plates	Radiata pine Douglas fir ⁽¹⁴)	H1.2
1E.3	Wall framing and roof framing (including trusses protected from the weather, in unlined and unoccupied farm buildings and outbuildings except those not allowed in 110.2(f) of NZS 3602	s) Radiata pine Douglas fir	None
1E.5	Internal walls	Radiata pine Douglas fir ⁽¹⁴)	H1.2
1E.7	Interior flooring	Pinus species Douglas fir ⁽¹⁴)	H1.2
NOTE (14) Exception B2/AS1.	ns to the levels of treatment for Douglas fir are provided in Parag	graph 3.2.2.2 of this Acc	eptable Solution
Table 2A	Requirements for radiata pine and Douglas fir solid tin durability performance	nber to achieve a 15	-year
Ref No.	Wood-based building components	Species or type	Level of treatment ⁽²⁾
B – Member	rs protected from the weather and dampness (see section	n 111 of NZS 3602)	

B – Members protecte	ed from the weather and dampness (see section 1	11 of NZS 3602)	
2B.1	Non-load bearing interior wall framing	Radiata pine Douglas fir ⁽⁹⁾	H1.2
2B.2	Stair treads, risers and handrails	Radiata pine Douglas fir ⁽⁹⁾	None

NOTE

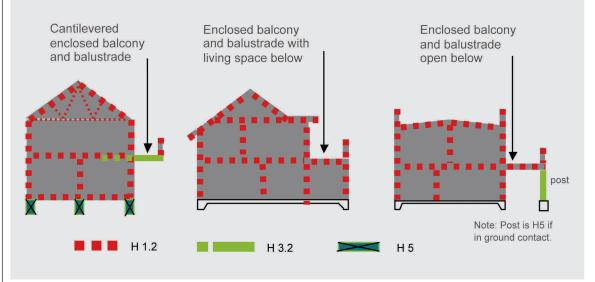
(2) Throughout Table 2A, timber treated to a higher level than the minimum satisfies the minimum requirements

(9) Exceptions to the levels of treatment for Douglas fir are provided in Paragraph 3.2.2.2 of this Acceptable Solution B2/AS1.

Amend 7 Apr 2011

COMMENT:

Summary of requirements for radiata pine and Douglas fir framing for B2/AS1



3.2.2.2 Exceptions for the use of untreated Douglas fir

Preservative-free (untreated) solid Douglas fir framing may be used for roof members protected from the weather, floor members protected from the weather and not exposed to ground atmosphere, and for internal and external wall framing protected from the weather provided that the *building* meets **all** of the following requirements:

- a) is a stand alone, single household unit of no more than two storeys (as defined in NZS 3604) and designed and constructed to NZS 3604, and
- b) is situated in wind zones no greater than High as defined in NZS 3604, and
- c) has an envelope complexity of no greater than medium risk and a deck design no greater than low risk as defined by the risk matrix in E2/AS1, and
- d) has drained and vented cavities complying with E2/AS1 behind all claddings, and
- e) uses roof and wall cladding systems and details conforming with Acceptable Solution E2/AS1, and

- f) has a risk matrix score of no more than 6 on any external wall face as defined in E2/AS1, and
- g) has a simple pitched roof incorporating hips, valleys, gables, or mono pitches, all draining directly to external gutters; but excluding internal or secret gutters, concealed gutters behind fascias, or any roof element finishing within the boundaries formed by exterior walls (eg, the lower ends of aprons, chimneys, dormers, clerestories, box windows, etc), and
- h) has a roof slope of not less than 10°, and
- i) if it has a skillion roof, then the roofing material shall be corrugated iron or concrete, metal or clay tiles to ensure adequate ventilation, and
- j) has eaves 450 mm wide or greater for single storey houses, and eaves 600 mm or greater for two storey houses.

COMMENT:

This Paragraph 3.2.2.2 provides an option for those who do not want to use chemically treated timber in their home. In the case of commercial or other building categories, the use of untreated Douglas fir to comply with the *Building Code* is outside the scope of this *Acceptable Solution* and needs to be considered on a case-by-case basis.

Amend 7 Apr 2011

Amend 7 Apr 2011

3.2.2.3 Amendments to NZS 3602 sections 109, and 110

Table 1A and Table 2A are to be read with NZS 3602 sections 109 and 110 including amendments below.

- 109.2 (a) (iii) Delete and replace with: Members supporting enclosed cantilevered decks having increased risk of failure due to there being single points of support.
- 109.2 (b) Delete and replace with: Timber framed elements exposed to exterior weather conditions on both faces such as parapets and balustrades, or exterior boxed beams columns or chimneys.
- 109 (c) (vi) Delete
- 109 (c) (vii) Delete and replace with: Framing and other members in exterior walls including boundary joists.
- Figure 1 Delete
- Figure 2 Delete
- Figure 3 Delete
- 110.2 (b) Delete
- 110.2 (c) Delete and replace with: Internal walls
- 110.3.1 Delete and replace with: Floor coverings in 'wet areas' such as laundries, bathrooms, kitchens and toilets shall be as set out in E3/AS1. Where maintenance of an impervious coating cannot be assured in wet areas, plywood flooring treated to minimum H3, or solid pinus species or Douglas fir flooring treated to minimum H1.2, shall be used.

COMMENT:

of NZS 3602 remain unaltered.

Amend 7 Apr 2011

For Paragraph 3.2.1 a) above, sections 109 and 110

3.2.3 Amendments to NZS 3640 for 3.2.1 b) above.

3.2.3.1 The following treatments listed in NZS 3640 shall not be used as framing preservative: Bis-(tri-n-butyltin) oxide (TBTO), Bis-(tri-n-butyltin) naphthenate (TBTN), and lodo propynyl butyl carbamate (IPBC).

3.2.3.2 Table 4.4 – remove H1.2 from the hazard classes column in the Copper napthenate (CuN) line.

COMMENT:

Including H1.2 hazard class for CuN is inconsistent with H1.2 preservatives listed in Table 6.1.

3.2.3.2 Table 5.2 – Colour coding for timber to be used as framing shall be replaced with the following Table:

Table 5.2	Colour coding for timber to be used as framing		
Hazard class	Preservative	Colour ⁽¹⁾	
H1.2	Boron	Pink ⁽²⁾	
H3.1	Propiconazole + tebuconazole/permeth	nerin No added colour ⁽³⁾ or green ⁽⁴⁾	
Note -			

(1) These colours shall not be used for any preservative types/hazard classes other than specified.

(2) Colour – Red 112 (red) or Red 122 (pink).

(3) H3.1 framing shall be branded repetitively along the length at 1500 mm centres maximum on its face or edge.

(4) If coloured green, the colour is to be distinctly different (Colour Green 368) from the green of the H3.2 preservative treatment – see C Table 5.2 (a) below.

3.2.3.3 Table 6.1 – Minimum preservative

retention in the H1.1, H1.2 analysis zone (sawn timber), shall be replaced with the following table:

Table 6.1 Minimum preser	rvative retention in the H1.2 an	alysis zone (sawn timber)
Preservative type	Component	Retention %m/m oven Dry weight of wood
		H1.2
Waterborne preservatives		
Boron compounds –		
Softwoods x-sect	H ₃ BO ₃	0.40 ⁽¹⁾
Note: (1) This cross-section retention is to be air dried, or on the dry ti	•	mpled wet, where the timber is intended

Amend 7 Apr 2011

15E

3.2.3.4 Note (1) of Table 6.2 shall be deleted and replaced with the following:

(1) Boron compounds are approved for H3.1 only for timber boards for fascia, cladding, joinery, cavity battens and other timber components less than 30 mm thick and only when an oil alkyd, modified acrylic or modified latex grey pigmented coating is applied to all timber surfaces, after treatment and before dispatch from the treatment plant.

Amend 7 Apr 2011

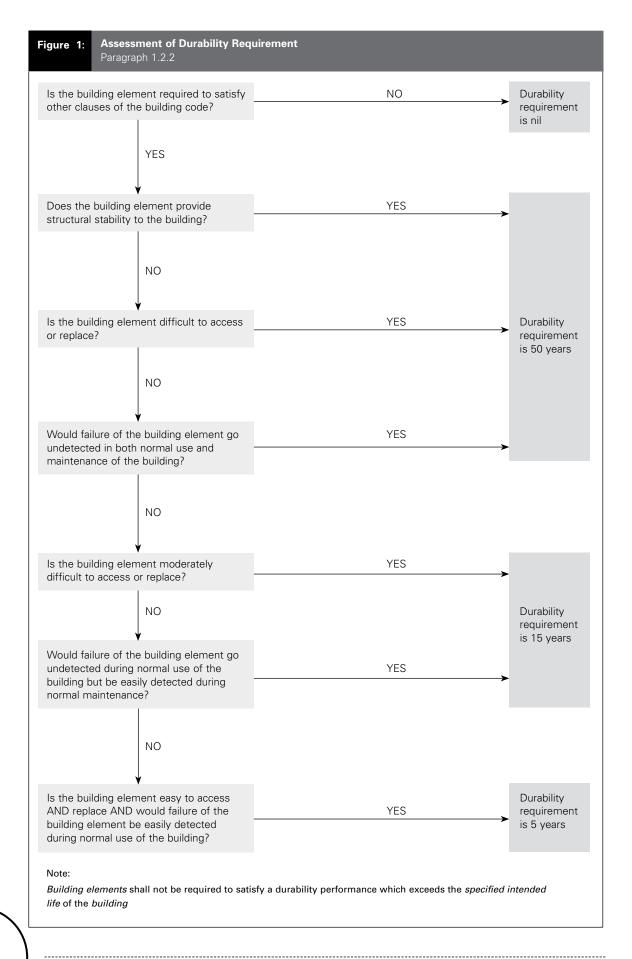
3.3 Solid plastering

3.3.1 NZS 4251: Part 1 is an acceptable solution for meeting the durability requirements of cement plasters for walls, ceilings and soffits within its scope.

3.4 Earth buildings

3.4.1 NZS 4297 and NZS 4299 are acceptable solutions for meeting the durability requirements of earth *buildings* within their scope.

Amend 2 Dec 2000



16

Table 1:

Durability Requirements of Nominated Building Elements

Note: Clause B2.3.2 requires that all hidden elements have at least the same durability as that of the element that covers it (i.e. must have the same expected life) which may be more than the requirement in clause B2.3.1. For example, the reason that a brick tie has a requirement of not less

Building Element	Component	Situation/Function	Not less than 50 years	Not less than 15 years	Not less than 5 years
Acoustic elements		Covered by or integral with structural elements or bracing panels	1		
		Behind non-structural <i>claddings</i> or linings	1		
		Surface mounted		1	
Balustrade	(Refer to safety barrier)				
Battens (Cavity battens for wall	Battens	Where wall <i>cladding</i> durability requirement is 15 years		1	
<i>cladding</i> systems) (See note at top of table)		Where wall <i>cladding</i> provides bracing	1		
Bracing Elements		All – includes the bracing element and fixings	1		
Building wraps (See also wind barriers)	Roof underlay	Access requires removal of roof tiles or structural elements	1		
(See note at top of table)		Where roof <i>cladding</i> durability requirement is 15 years		1	
	Wall underlay	Where wall <i>cladding</i> durability requirement is not less than 50 years (e.g. providing bracing, or where the <i>cladding</i> is very durable e.g. brick veneer)	1		
		Where wall <i>cladding</i> durability requirement is 15 years		1	
	Wind barriers	Providing bracing (i.e. rigid wind barriers)	1		
		Not providing bracing (non-rigid wind barriers)		1	
Cladding	Roof	Structural	1		
(including jointing systems)		Non-structural		1	
	Wall	Structural including bracing elements	1		
		Non-structural		1	
Curtain walling	Frames and fixings	All buildings	1		
	Gaskets, glazing or panelling and beads			1	
	Internal hardware				1
Damp-proof course (DPC)	<i>DPCs</i> under timber members	Under structural framing	1		
		Under non-structural framing		1	
Damp-proof membranes (DPM) (See note at top of table)	Damp-proofing generally	DPMs under concrete floor slabs			

Amend 4 Apr 2004

Table 1: Durability I	Requirements of Nor	ninated Building Elements (cont'	d)		
Building Element	Component	Situation/Function	Not less than 50 years	Not less than 15 years	Not less than 5 years
Damp-proof membranes (DPM) (Continued)	Damp-proofing generally	<i>DPMs</i> applied to the top of concrete slabs		1	
		<i>DPMs</i> behind retaining walls used for landscaping		1	
		DPMs designed for ready access and replacement		1	
		DPM behind tiles	Same o coverir	durability as ng it	the tile
	Water-proofing of basements	Tanking, except those designed for ready access	1		
		Tanking designed for ready access		1	
Decking (timber)	Decking	Structural (e.g. bracing diaphragm Non-structural strip decking) 🗸	1	
	Sub-floor structure	All	1		
Demountable Partitions	Partition including frame, fixings, and linings	All			1
Doors (including frame)	Non fire rated doors	Internal			✓
		External		1	_
		Furniture and hardware			✓
	Fire rated doors	Internal		1	
		External		1	_
		Furniture and hardware			✓
Electrical work (See note at top of table)	Wiring	Buried in or under concrete slabs or behind structural linings without ducts	1		
		Concealed behind linings or in complex ducts or conduit, or surface mounted in conduit		1	
		Wires in easy to access ducts			✓
	Fittings	Concealed and moderately difficult to access or replace	1		
		Surface mounted			1
	Ducting or conduit	Difficult to access or replace	1		
		Moderately difficult to access or replace		1	
Fire rated walls		Structural walls including bracing elements	1		
		All others		1	
Fixings	Nails and screws	Used to fix structural or difficult to replace <i>building elements</i>	1		
		Under water-proof membranes	1		
		Under roofing membranes	1		
		Used to fix non-structural or moderately difficult to replace <i>building elements</i>		1	
	Bolts	Used to fix structural or difficult to access or replace <i>building</i> <i>elements</i> including structural elements of decks and barriers	1		

18

Table 1: Durabilit	y Requirements of Non	ninated Building Elements (cont'o	(k		
Building Element	Component		Not less than 50 years	Not less than 15 years	Not less than 5 years
Fixings (Continued)	Bolts	Used to fix non-structural or moderately difficult to replace <i>building elements</i>		1	
	Brick ties and fixings	All	1		
	Proprietary fixings	Used to fix structural or difficult to replace <i>building elements</i>	1		
		Used to fix non-structural or moderately difficult to replace <i>building elements</i>		1	
	Adhesives	Used to fix structural or difficult to replace <i>building elements</i>	1		
		Used to fix non-structural or moderately difficult to replace <i>building elements</i>		1	
	Face fixings	Used to fix accessories, door furniture and hardware			1
Flashings (See note at top of tab		All flashings to roof <i>cladding</i> , <i>flues</i> and other roof penetrations		1	
		Requires the removal of <i>cladding</i> above the roof to be replaced	1		
		Hidden flashings such as behind brick veneer, stucco or spandrel panels	1		
		Visible and does not require the removal of the <i>cladding</i> to be replaced		1	
		Requires the removal of the <i>cladding</i> to be replaced	1		
Flooring – sheet or st (See note at top of tab		Floor bracing diaphragm Flooring laid under bottom plates	1 1		
		Flooring laid between bottom plates		1	
Floor coverings		Protective or acoustic coverings			1
Flue systems	All <i>flue</i> systems	Those built into the floor, wall, ceiling or roof		1	
		Those exposed to view or penetrating the floor, wall, ceiling or roof through a sleeve			1
Framing	(refer to wall framing	or to roof framing as appropriate)			
Guttering and downpipes (See note at top of table)	le)	Gutters or downpipes incorporated within the structure (e.g. down- pipes cast into a column or boxed in behind <i>claddings</i>), or secret gutter (e.g. hidden verge or valley gutters)	✓ rs		
		Internal or valley gutters, fascia gutters or built-in downpipes		1	
		External gutters and downpipes			1
Heating Appliances	Solid fuel	Freestanding			1
		Inbuilt		1	
	Gas	Freestanding			1
		Inbuilt		1	
	Electric	Permanently wired			1

Building Element	Component	Situation/Function	Not less	Not less	Not less
	component		than 50 years	than 15 years	than
Insulation	Sub-floor		1		
	Walls		1		
	Ceiling or roof	Skillion roof	1		
		Accessible ceiling or roof space	1		
nterior wall linings		Structural linings (e.g. bracing elements)	1		
		Shower linings (excluding behind tiled showers)		1	
		Linings behind tiled showers	Same durability as ti covering it		s tile
		Easy to access and replace			1
intels	Steel angle (brick veneer)	All situations	1		
	Flat steel	All situations	1		
Plumbing and piping	Piping and fittings	Cast into concrete	1		
		Under slabs	1		
		Installed in a masonry cavity and not ducted or provided with maintenance access	1		
		Concealed behind wall linings or installed in maintenance ducting	J	1	
		Surface mounted and easy to replace			1
	Valves	Concealed or moderately difficult to replace		1	
		Surface mounted and easy to replace			1
	Fixtures				1
	Outlets				1
Protective Coatings		Paint systems that are difficult to access or replace	1		
		Roofing membranes		1	
		Paint systems that are easy to access and replace			1
Roof framing including trusses, purlins, tile battens and bracing members			1		
Roofing tile battens			1		
Safety barrier balustrade, baluster, and handrail)	Support posts, handrails		1		
	Balusters			1	
Septic tanks		Built into or under the structure of a <i>building</i>	1		
		Easy to access units (e.g. in-ground but accessible)		1	
		Effluent field		1	

20

Table 1: Durability	Requirements of No	minated Building Elements (cont'	d)		
Building Element	Component	Situation/Function	Not less than 50 years	Not less than 15 years	Not less than 5 years
Stairs and ladders	Stringers		1		
(for <i>balustrades</i> refer	Treads	Difficult to replace	1		
to safety barriers)		Moderately difficult to replace		1	
	Ladders including rungs			1	
Tiling	Walls and floors (including showers)	Tiling in wet areas		1	
	Walls and floors	Decorative finish only		ability requi the <i>building</i>	
Under-floor heating	Heating coils	Buried in concrete slabs	1		
		Accessible coils		1	
	Cables and fittings	Buried in concrete slabs	1		
		Accessible cables and fittings		1	
Vapour barriers		Behind structural elements or difficult to access and replace	1		
		Behind non-structural internal linings		1	
		High gloss paint finish			1
Ventilation	Plant	All		1	
	Ducting	Built-in ducting		1	
		Easy to access and replace			1
	Fittings				1
Vermin proofing		Built into structure	1		
		Moderately difficult to access or replace		1	
		To drained ventilated cavity		durability as	
Water heaters	Continuous flow heaters	Moderately difficult to access or replace (e.g. installed in cupboard)		1	
		Easy to access or replace (e.g. on internal or <i>external wall</i>)			1
	Storage water heaters	Moderately difficult to access or replace (e.g. installed in cupboard)		1	
		Easy to access but moderately difficult to replace		1	
Wall framing including	Timber or steel	Load-bearing framing	1		
dwangs or nogging		Easy to access lined, non-load- bearing partitions		1	
		Easy to access unlined, non- structural partitions or non-load- bearing demountable partitions			1
	Structural Steel	All	1		
Windows	Frame and interior	Structural units	✓		
	reveals	External window/door joinery		1	
		Internal window joinery			1

Table 1:	Durability	Requirements of Nor	ninated Building Elements (cont	'd)		
Building Ele	ement	Component	Situation/Function	Not less than 50 years	Not less than 15 years	Not less than 5 years
Windows (Continued)		Gaskets, glazing and glazing beads	Moderately difficult to access or replace		1	
		Hardware				1

Index B2/VM1 & AS1

Index B2/VM1 & AS1

All references to Verification Methods and Acceptable Solutions are preceded by VM or AS respectively.

	Concrete
Amend 4 Apr 2004	Durability evaluationVM1 1.0, AS1 1.2, Figure 1examples of requirement
Amend 2 Dec 2000	Earth buildings AS1 3.4
	Ease of access and replacement
	Maintenance AS1 2.0 normal AS1 2.1 scheduled AS1 2.2
Amend 2 Dec 2000	Solid plasteringAS1 3.3
	Timber

_____ DEPARTMENT OF BUILDING AND HOUSING

